JAG PLATE HEAT EXCHANGERS



# JAG NEW PLATE HEAT EXCHANGER

Driven by a passion for innovation, Hexonic has provided effective heat transfer solutions for most applications. Working closely with our customers, our team of experienced engineers focuses on inventing new products and solutions in search of the most efficient ways of heat transfer. Our team of experienced engineers driven by passion for innovation gained knowledge across diverse market segments.

From that passion a new product has been born – JAG Plate Heat Exchanger with inventive jagged pattern of a heating plate.

Breaking new ground solution brings not only enhanced flow turbulence but also increased heat exchange area. Together it gives more compact, lighter but most of all more efficient device which can be customized to your individual requirements. Highly efficient JAG Plate Heat Exchanger will become a long-life dependable solution for your applications.

Ĥ,

MARINE

INDUSTRY

### APPLICATIONS



CHEMICAL INDUSTRY



PULP & PAPER INDUSTRY



FOOD & BEV HVAC-R INDUSTRY



POWER




IRON AND STEEL INDUSTRY

ح	2	0

PHARMACEUTICAL INDUSTRY





# INGENIOUS PATTERN

6

JAGGED /'d3øgid/ WITH ROUGH, SHARP POINTS PROTRUDI

# THE INNOVATIVE JAG DESIGN IS THE RESULT OF OVER SIX YEARS OF RESEARCH AND DEVELOPMENT.

In search of optimal strength and thermal characteristics of the JAC geometry, a series of computational fluid dynamic analyses were performed. Together with other calculations and tests of prototypes they allowed to determine the precise channel performance in a plate heat exchanger.

Final tests confirmed that designed by Hexonic innovative corrugation JAG pattern combined with specially modelled plate geometry delivers up to 10% higher efficiency than the standard one. It is designed to substantially increase heat exchange as the "jagged" channels boost flow turbulence which enhances heat transfer, and reduces fouling. Furthermore, the design brings a bigger exchange area and general pressure drop levels are reduced.

Ingenious JAG technology brings you cutting-edge solutions within one plate.

INNOVATIVE CORRUGATION DESIGN





ENHANCED FLOW TURBULENCE





DECREASED FOULING





INCREASED PLATE DURABILITY UP TO 10% HIGHER HEAT TRANSFER EFFICIENCY



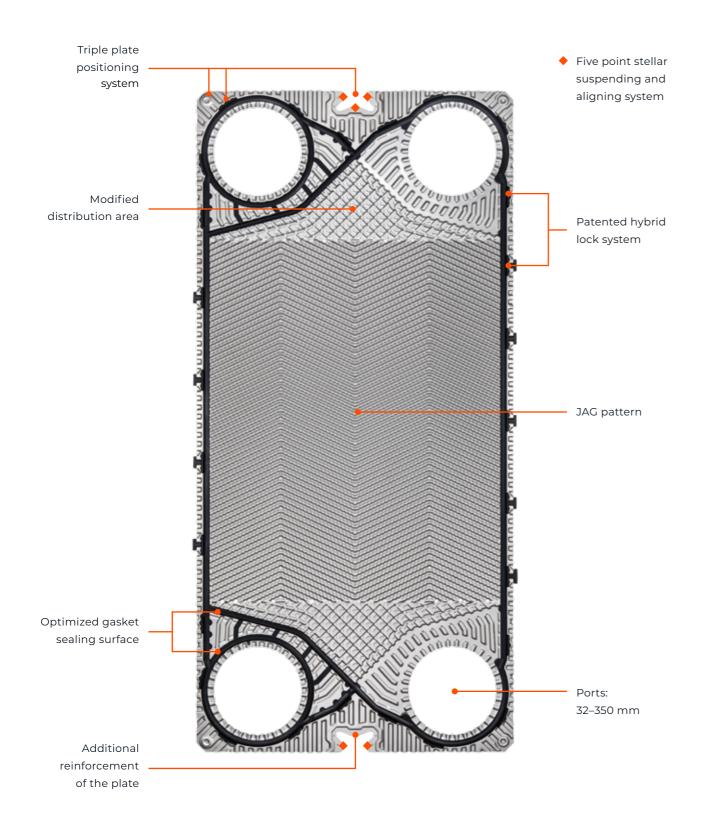
UP TO 10% LOWER PRESSURE DROP FOR HIGH FLOW PATTERN



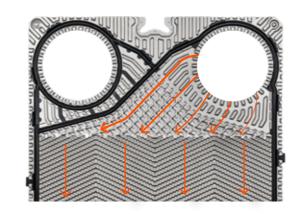
INCREASED HEAT EXCHANGE AREA

# **JAG PLATE**

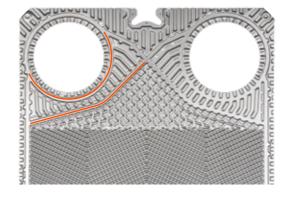
# REINVENTED



# **SPECIAL PLATE FEATURES**



Additionally corrugated distribution area is designed to enhance turbulent flow in the entrance part of the plate. It also allows even flow through the plate which increases heat transfer by optimal use of its surface area.



### MODIFIED DISTRIBUTION AREA

## PLATE REINFORCEMENT

Specifically corrugated distribution area strengthens the plate and increases the stability of the whole construction.

## OPTIMIZED GASKET SEALING SURFACE

Carefully designed groove together with specially modelled gasket makes the exchanger withstand high pressure.

# 

## FIVE POINT STELLAR SUSPENDING AND ALIGNING SYSTEM

Five point suspending and aligning system ensures excellent alignment of the plates packet and guarantees correct sealing of the exchanger.

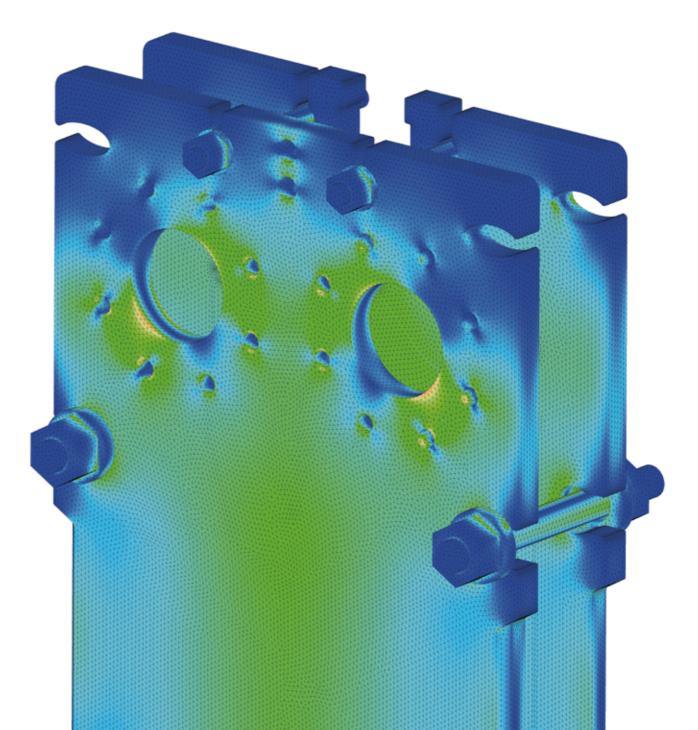
# TRIPLE PLATE POSITIONING SYSTEM

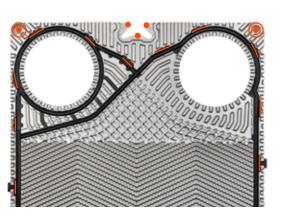
Thanks to the three independent aligning systems the plates perfectly fit and therefore are secured from shaking or leaking. The system features:

- GASKET ALIGNING SYSTEM special protruding elements align the plates in relation to one another
- POINT LOCKING SYSTEM dedicated corrugated elements on the plate
- STELLAR SUSPENDING SYSTEM alignment in position to the upper and lower bar.

# THE FINITE ELEMENT METHOD ANALYSIS

The **Finite Element Method Analysis (FEM)** optimized the design of the JAG plate heat exchanger in terms of strength, mainly by improving the stress distribution on the cover plates and modifying the location of the fasteners, which contributed to the extension of the operating parameters.















# OPTIMIZED UNIQUE SHAPE OF THE GASKET



### LOCK-IN METHOD

Each pin is pressed into the corresponding cutout in the heating plate. Press-in locks stabilize the gasket on the plate during assembly.

### LOCK-ON METHOD

Each T-shape clip catches on the corresponding fragment of the profiled edge of the heating plate fastening the gasket to the vertical side of the plate. It makes the assembly process easier and quicker.

Provides superior sealing capacity even in high pressure applications.

# HIGHEST PRODUCTION

Top quality materials and dependability of supply.

# CONSTRUCTION





1

2



3

correct position.



5

16

## METAL ROLLER

In larger models – enables easy sliding of the rear plate thus reducing maintenance time and effort. Rollers are accompanied by Teflon or polyamide slides to stabilize the rear plate.

Connection size: DN32 to DN350

# SPECIAL PROFILE OF THE CARRYING BAR

Serves to suspend heating plates in larger models. It is part of the five-point alignment system that secures the heating plates in the

Front and rear plate available in various colours.

# ADDITIONAL FRONT FEET

Stabilize the heat exchanger and help to firmly attach it to the mounting platform.



# 6

# SLIDING SLEEVE

In smaller models – makes the service easier and reduces corrosion of the rear plate.



7

# LOCK WASHER

Makes it easier and faster to loosen and tighten the bolts.

# 8

Other frame elements made of galvanized or stainless steel.


# 9

# U-LEG

Enables easier assembly of the plate pack. It may also be used to fix the heat exchanger to the mounting platform.



# POWER RUNS IN THE FAMILY



# **TECHNICAL DATA**

JAG	Max, heat transfer area of the exchanger	Connection size	Max. flow
	m²		m³/h
JFA-003	2,7	5/4"	15
JFA-006	5,4	5/4"	15
JFA-009	8,1	5/4"	15
JFB-010	15	2"	45
JFB-015	22,5	2"	45
JFB-025	37,5	2"	45
JFC-015	27	DN80	110
JFC-025	45	DN80	110
JFC-035	63	DN80	110
JFD-030	153	DN100	170
JFD-060	306	DN100	170
JFE-045	230	DN150	380
JFE-065	429	DN150	380
JFE-085	561	DN150	380
JFE-115	759	DN150	380
JFG-100	686	DN250	1 050
JFG-150	1 029	DN250	1 050
JFG-200	1 372	DN250	1 050
JFH-150	1244	DN350	1 740
JFH-200	1 737	DN350	1 740
JFH-250	2 066	DN350	1 740

### ACCESSORIES



DRIP TRAY

Its main function is to collect any condensates formed on the outside of the plates pack.



INSULATION

Mineral wool covered with aluminium (AMWI) or polyurethane foam covered with aluminium (APFI).



PROTECTION SHEET

Covers sides of the heating plates pack. Its role is to protect the surroundings of the exchanger from any sudden leak of hot or toxic media.

CONNECTION BOLTS

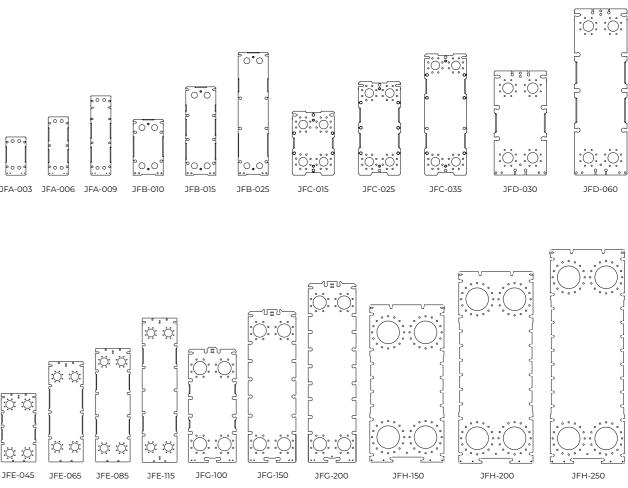
Allow mounting the flange connection to the cover plate.

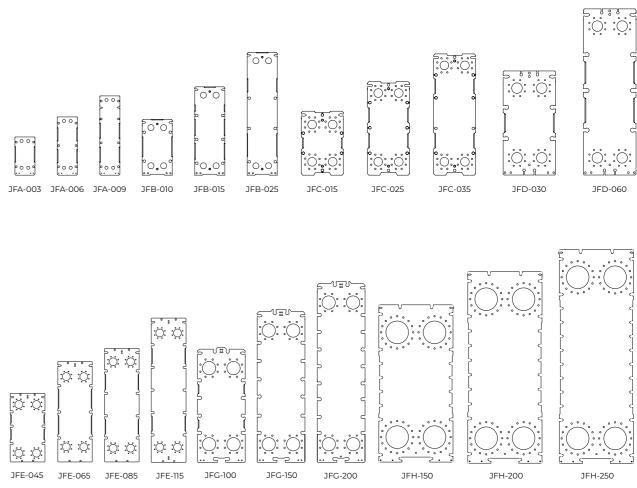
HEATING PLATES MATERIAL	FRONT AND PLATE
<ul> <li>STAINLESS STEEL</li> <li>316L/1.4404, 304L/1.4307</li> <li>TITANIUM</li> <li>OTHER UPON REQUEST</li> </ul>	<ul> <li>CARBON S</li> <li>VARIOUS C</li> <li>AVAILABLE</li> <li>STANDARD</li> <li>CLASS C3</li> <li>CLASSES U</li> </ul>
SANITARY STANDARD	TECHNICAL

- FRONT AND REAR PLATES	— MA
MADE OF STAINLESS	25,
STEEL 304L OR 316L,	— MA
SPECIAL EASY-CLEANING	— MIN
HYGIENIC SHAPE	

- HYGIENIC CONNECTIONS -DIN 11851

- SPECIAL FEET WITH SMALL FOOTPRINT





- FKM (VITON)

— EPDM

— N B R

STEEL COLOURS LE UPON REQUEST DCORROSION UP TO C5 POSSIBLE

### PARAMETERS

- AX. PRESSURE 6, 10, 16, 30 BAR AX. TEMPERATURE 170°C N. TEMPERATURE -20°C
- STANDARD -PED 2014/68/EU, OR ASME SEC VIII, DIV.1

### hexonic.com